G-SERIES WHEEL LOADERS 521G I 621G I 721G I 821G I 921G STAGE IV





MOVING MOUNTAINS

WWW.casece.com EXPERTS FOR THE REAL WORLD SINCE 1842



EXPERTS FOR THE REAL WORLD SINCE 1842

- **1842 CASE** is founded.
- **1869** The first CASE portable steam engine road construction is born!
- **1958** The first CASE 4-WD wheel loader, the W9, is introduced.
- **1969** CASE begins skid steer loader production.
- **1998** Ride control on loader backhoes and skid steer loaders: another CASE first. From 1998 CASE Wheel Loaders run FPT engines, leaders in industrial engine technology.
- **2001** The exclusive mid-mounted Cooling Cube in CASE wheel loaders means clean engine, reliability and massive bucket payloads.

HERITAGE A TRADITION OF INDUSTRY FIRSTS



- **2011** CASE is the first in the industry to launch a 5-speed lock up transmission
- **2012** CASE completes its EU Stage IIIB wheel loader range: a further step forward in emissions reduction and once again the first in the industry.
- **2015** CASE wheel loaders achieve EU Stage IV emissions standards while further increasing fuel efficiency without a DPF.
- **2017** New G series wheel loaders are launched.
- **2019** CASE begins introducing Stage V models in Europe, still without traditional DPF. CASE shows, for the first time ever in the industry, the concept of a Compressed Natural Gas (CNG) wheel loader: ProjectTETRA.





HIGH EFFICIENCY

with no EGR or particulate filter

The engine was developed and manufactured by our award winning sister company FPT Industrial, which produces over 500,000 engines per year and powers world record winners.

The in-house design leverages advanced technologies developed for commercial vehicles and agriculture, and introduces specific tailored solutions for off-road applications.

The NEF N67*, with 6 in-line cylinders and a 6.7 litre displacement, is designed to offer both fuel efficiency and reliability with plenty of power available.

- The air intake flow is increased by a turbocharger with air-to-air cooling.
- The multiple injection delivers best-in-class high torque performance at low rpms.
- No EGR valve is used: 100% fresh air is taken for combustion without DPF and no extra cooling system is needed.

Our engine technology is so reliable that it is trusted by the French Sea Rescue service for their boats: what better guarantee could you wish for?



ENGINE KEEP IT SIMPLE





LOW EMISSIONS without particulate filter

With HI-eSCR after-treatment, FPT technology meets EU Stage IV emissions standards, a big step towards cleaner air. With this system, fewer components are involved, engine oil quality is not compromised and there is no need for a particulate filter (DPF) or


additional cooling. This allows for a very compact engine compartment, resulting in excellent rear visibility. In addition, the maximum temperature reached by HIeSCR is 500°C, 200°C below the maximum temperature of a particulate filter.



1996: EU Stage I	2011: EU Stage IIIB	2015: EU Stage IV

It would take six months for a Stage IV wheel loader with Hi-eSCR technology to produce the particulate and NOx emissions that a Stage I wheel loader would produce in one day.

In addition to traditional diesel, the Stage IV NEF engines are capable of running also on B7 biodiesel.





HIGH RELIABILITY Heavy-duty axles

The heavy-duty axles are tougher, bigger and easier to service thanks to the 3-piece housing design. Wet multiple disc brakes, made of resistant sintered bronze, are located in each wheel hub. Our heavy-duty axles are engineered to support L5 or solid tyres for very abrasive environments. Solid tyres can be factory fitted.

A higher value results from:

- 20-30% lower tyre wear because of no slippage between the wheels.
- reduced fuel consumption because there is no friction in the differential.
- reduced downtime for maintenance because of fewer moving components with open differentials.





COST SAVINGS

100% auto-lock differential

With open differentials, no friction is applied to reduce wheel slip. As a result, there is less tyre wear and lower energy losses.

With the 100% auto-lock, 100% of the available torque is transmitted to the wheels to provide maximum tractive effort.



AXLES AND DIFFERENTIALS WHEN EFFICIENCY MEETS PRODUCTIVITY



Loading on soft ground

With limited slip differential:



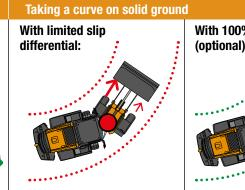
- 70% tractive effort transmitted to the wheels
- Automatic engagement

With 100% diff lock (optional):



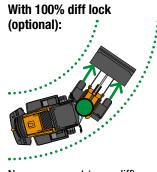
- 100% tractive effort transmitted to the wheels
- Automatic or manual engagement

.




Automatic slip limited engagement

- Internal losses and wind up
- Increased tyre wear



No engagement (open diff) - No energy loss - Less tyre wear





HIGH EFFICIENCY

ProShift transmission

ProShift transmission provides on average 1.5 litre/hour fuel saving and up to 20% faster cycle time. This is the result of three premium features:

1.5-speed transmission

The 5 speeds allow to always work at lower rev's compared to 4-speed transmission. Lower rev's result in lower fuel usage. When the ECO mode is selected not only the engine gives priority to fuel efficiency but also the transmission shifts at lower rev's in order to increase fuel efficiency and noise emission.

2. Torque converter lock-up

Wheel loaders continuously shift gears and every time diesel saving is achieved with:

- Torque converter lock-up that kills viscous losses from 2nd up to 5th gear
- Engine de-rating during gear shifts that kills torque peaks in the clutch and contributes to lower fuel usage

PROSHIFT TRANSMISSION GO FASTER, STAY EFFICIENT





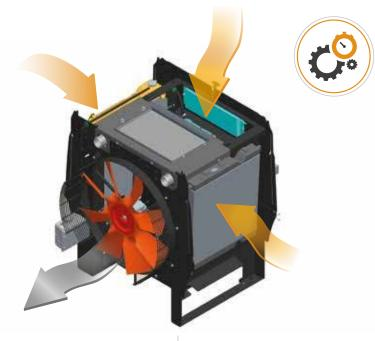
EASY TO USE

Intelligent Clutch Cut off with Power Inch

3.Power Inch

With Power Inch, positioning the loader is as smooth as with a hydrostatic transmission, with the added advantage of massive pushing power delivered by the torque converter. This also prevents rolling back on slopes.

The automatic start of the transmission in 2nd gear reduces operator fatigue, fuel usage and stress on the torque converter. With the further enhancement of a torque-based 2- to-1 downshift, the transmission will downshift automatically based on machine load or manually with the kick-down button located on the joystick.



HIGH RELIABILITY CASE cooling cube

The unique design of the CASE cooling cube, with five radiators mounted to form a cube instead of overlapping, ensures a constant flow of fresh and clean air from the sides and from the top, to maintain constant fluid temperatures.

The cube structure provides easy access to radiators for a more effective cleaning and serviceability: additional cleaning can also be easily done manually, with separate access to each radiator.

Designed for dusty environment

The cooling system is mounted behind the cab, far from the rear bumper of the machine and from the ground: away from the dust.



CASE COOLING CUBE THE ANTI-CLOGGING SOLUTION



SUPERIOR COOLING EFFECTIVENESS

Heavy-duty cooling

Handling fertilizer, cereals, animal feed or other materials indoors usually leads to radiator clogging. CASE's solution is the heavy-duty cooling option, available on 621G, 721G, 821G and 921G models, which features:

- Extra thin inlet grille that stops bigger particles.
- Sealed radiator covers that ensure the cooling air is 100% filtered.
- Wide core radiators increase self cleaning with the reversible fan and prevent clogging.



HEAVY-DUTY GRILLE OUTSIDE




Heavy-duty



Standard

HEAVY-DUTY COOLERS INSIDE



Heavy-duty



Standard





NEW CAB THE ULTIMATE COMFORT



HIGH VISIBILITY

Front visibility

• The one-piece design windshield provides an unobstructed panoramic view.

Rear Visibility

• Multiple rear view convex mirrors, a rear view display, the slim engine hood and rear grid defroster ensure optimum rear visibility.

Night Visibility

• LED lighting is so effective that you won't see any difference between night and day work.

OPERATOR PROTECTION

Noise and vibration

• The new active suspension premium seat features electronic auto-weight adjustment, a dynamic dampening system and a low frequency shock absorption system. Combined with the suspended cab mount and the positioning of the engine at the rear, this reduces the noise and vibrations the operator is subjected to.

Noise in the cab is not only low (68-69 dB): it also sounds great.

Cab air

• Primary and recirculation filtration efficiency now reaches 99% of particles with improved dust capacity and longer replacement intervals. When working in particularly tough conditions, additional active carbon filters can be fitted.

Cab access

• Access is easier and safer thanks to the optimised handrails and the pull-type handle.

OPERATING COMFORT

Seat and controls

• The seat mounted armrest gives more accurate control and comfort. It features 3rd/4th function proportional control integrated in the joystick, as well as the option of replacing the joystick with two or three (for the 3rd function) fingertip levers.

• New joystick steering: the operator handles two equally sized joysticks, just like on an excavator, which reduces fatigue. It features speed proportional sensitivity and slow/medium/fast settings.

• The suspended seat includes seat heaters which warm it up in the cold winter mornings.

User interface

• The premium control interface with 8" color display offers intuitive navigation through the machine's information and settings.

• The hands free calling kit features an integrated microphone connected to the radio via Bluetooth.

Life on board

• The CASE electrically powered cool box keeps your lunch fresh all day long.

Multiple storage areas enable you to store documents, beverages and personal objects conveniently.

MAINTENANCE AND ADDITIONAL OPTIONS EASINESS AND PROTECTION



The layout of the components under the hood is optimised and results in easier maintenance



Hood opening and battery on/off switches. In case of flat battery, hood can be opened externally with Remote jump start



Grouped drains for clean and quick oil changes



SAFE AND EASY MAINTENANCE

Ground level serviceability

One-piece electric hood*

The positioning of the engine at the rear and the easy-to-open electric hood provide fast access to the service points. Jumper cables are available as standard for jump starting the engine if the battery is low.


· Grouped service points

Don't be surprised if you don't see any safety handrails around the hood or steps behind the rear wheels, all service points are easily accessible at ground level. You can do a fast visual check of the hydraulic and transmission oil levels. The three drains are grouped together on the left side, so that fluids are easy and quick to replace.

Greater safety

All the main service points are easily accessible from the ground, so you can carry out your daily maintenance safely and efficiently.

Waste Handler guards for 621G, 721G, 821G and 921G



Articulation and front cover

TELEMATICS ANTICIPATION AND CONTROL





THE SCIENCE BIT

The CASE SiteWatch telematics system uses a high-tech control unit mounted on each machine to collate information from that machine and from GPS satellites. This data is then sent wirelessly through the mobile communication networks to the CASE Telematics Web Portal.

SiteWatch: centralised fleet control benefits at your fingertips

- Measure your true asset availability and optimise it
- Challenge your Total Cost of Ownership!
- More safety, lower insurance premium





MAIN REASONS TO CHOOSE THE G-SERIES



OPERATOR PROTECTION

- Viscous cab suspension
- Pressurized cab with high efficiency filtration
- Low noise (68-69 dB) and vibration



BEST-IN-CLASS VISIBILITY

- One-piece design windshield, highefficiency lighting, convex rear mirrors and rear view camera provide optimum visibility 24 hours a day



HIGH PRODUCTIVITY

- Up to 38% payload-to-weight ratio

- Best-in-class breakout force



HIGH EFFICIENCY

- Optimized combustion efficiency with Hi-eSCR
- Optimized power transmission with 5-speed transmission and lock-up clutch



24

SUPERIOR COMFORT

- Seat mounted console
- Premium control interface with 8" display
- Hands-free calling kit
- Multiple storage areas
- Active suspension premium seat



CAR

HIGH RELIABILITY

- Heavy-duty axles
- 100% differential lock
- Best-in-class cooling system with cube layout

SAFE AND EASY MAINTENANCE

- The rear mounted engine below the electric easy-to open hood is accessible at ground level. Grouped drains rationalise maintenance operations.

ENGINE	521G	621G	721G	821G	921G
FPT engine Cylinders		N67 6	N67 6	N67 6	N67 6
Displacement (I) Air intake	4.5	6.7	6.7 6.7 arger with a	6.7	6.7
	No EGR valve is used: Only fresh air is taken for combustion and no extra cooling system is needed.				
Injection	Common Rail Multiple Injection.				
After Treatment System _		HI-e	SCR (DOC-	⊢SCR)	
Emission level		Complia	ant with El	J Stage IV	
Max. power (kW)		128	145	172	190
Max. power (hp)	_ 142	172	195	230	255
(@rpm)	1800	1800	2000	1800	1600
(ISO 14396)					
Max. torque (N.m)	000	730	950	1184	1300
(@rpm)	_ 1600	1600	1300	1300	1300
(ISO 14396)					

TRANSMISSION

ProShift: 5-speed powershift with lock up (optional on 621G,721G, 821G, 921G) Lock up clutch eliminates torque converter losses from second gear up to fith gear. Intelligent Clutch Cut Off (ICCO) with Power Inch: Proportional declutching depending on braking intensity.

Forward 1 (km/h)	-	7	7	7	6
Forward 2 (km/h)	-	13	13	11	11
Forward 3 (km/h)	-	20	19	17	17
Forward 4 (km/h)	-	31	30	26	26
Forward 5 (km/h)	-	45	40	40	40
Reverse 1 (km/h)	-	7	8	7	7
Reverse 2 (km/h)	-	14	14	12	12
Reverse 3 (km/h)	-	32	31	28	28

4-speed ZF Powershift with Intelligent Clutch Cut Off (ICCO)

r opood zi r oworonne war intolligent oldten out on (1000)				
6	7	8	7	7
11	13	13	12	12
	24	25	23	23
	39	37	37	36
	7	8	7	7
12	14	13	13	13
23	25	26	25	25
	6 11 22 36 6 12	6 7 11 13 22 24 36 39 6 7 12 14	6 7 8 11 13 13 22 24 25 36 39 37 6 7 8 12 14 13	6 7 8 7 11 13 13 12 22 24 25 23 36 39 37 37 6 7 8 7 12 14 13 13

AXLES AND DIFFERENTIAL

24°
with open differentials and automatic 100% lock
system on the front differential. 100% tractive
effort always, no wheel slip, less tire wear.
with limited slip differentials front and rear 73% tractive effort on slippery ground.

TYRES

Tyres 17.5R25 20.5R25	20.5R25	20.5R25	23.5R25	23.5R25
-----------------------	---------	---------	---------	---------

BRAKES	521G	621G	721G	821G	921G
Service brake		ance free, heel disc b	self-adjust orakes.	ing	
Brake disc area (m²/hub) _	0.39	0.39	0.39	0.39	0.47
Parking brake		matically s	brake all fo stopped wh		gine
Parking disc brake area (cm²)	_ 58	58	82	82	82

HYDRAULICS

Valves	Rexroth Closed-center, Load sensing hydraulic.				
	Main valve with 3 sections.				
Steering	The steeri	ng orbitrol	hydraulica	ally is actu	ated
-	with priority valve.				
Automatic functions	Bucket Return-to-dig, Boom Return-to-travel,				
	Boom Auto-lift.				
Control type	Pilot control with single joystick or two/three levers.				
Type of pump	_ Tandem variable displacement pump				
	(single pu	mp on 521	G-621G).		
(l/min)	134	169	206	236	278
(@rpm)	2000	2000	2000	2000	2000

AUXILIARY HYDRAULIC CIRCUIT

Max flow (I/min)	134	169	206	236	240
Max pressure (bar)	249-255	249-255	249-255	249-255	249-255

SERVICE CAPACITIES

Fuel tank (I)	189	248	246	288	288
AdBlue tank (I)	41.3	41.3	41.3	41.3	41.3
Cooling system (I)	22	27	28	30	30
Engine oil (I)	12	13	13	13	13
Hydraulic oil tank (I)	57	91	91	91	91
Total hydraulic					
system oil (I)	114	148	180	180	200
Front and Rear Axles (I)	22+22	22+22	35+35	40+40	42+40
Transmission oil (I)	19	27	34	34	34

CAB PROTECTION

Protection against falling objects (FG	OPS) ISO EN3449
Protection against roll over (ROPS)	ISO EN13510

NOISE AND VIBRATION

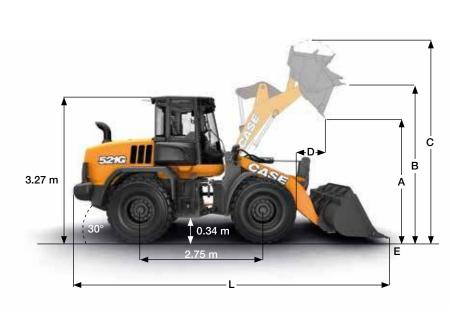
In the cab - LpA (dB) (ISO 6396: 2008)	68	68	68	68	69
Outside - LwA (dB) (2000/14/EC)	102	104	103	104	104
Vibrations	Operator	's seat me	eets the cri	teria of ISC)
	7096:200	0. The vib	orations tra	nsmitted d	lo not
	exceed 0	.5 m/s²			

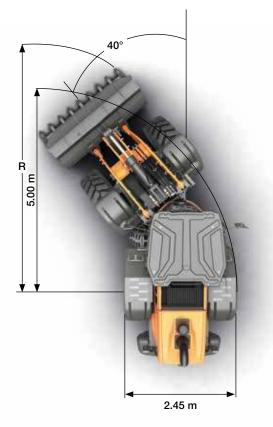
ELECTRICAL SYSTEM

24V. Batteries 2 x 12V.					
Alternator (A)	70	120	120	120	120

SPECIFICATIONS

521G GENERAL DIMENSIONS

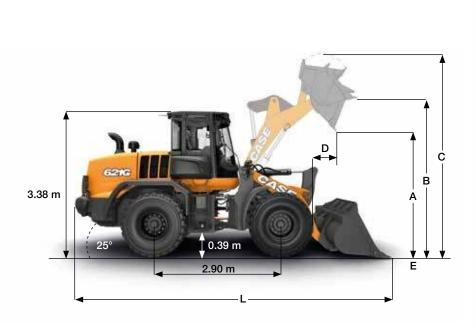


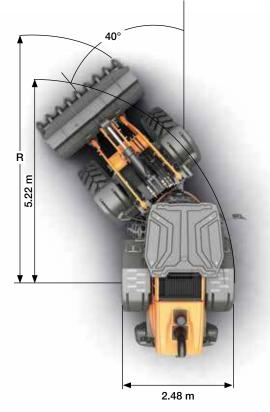


Raising time (loaded)	5.4 sec
Dump time (loaded)	1.2 sec
Lowering time (empty, power down)	3.9 sec
Lowering time (empty, float down)	3.9 sec

				Z-bar b	uckets			XR bu		XT bucket			
	521G		2.1 m³ pin-on			1.7 m³ w/QC		1.9 m³ pin-on		1.7 m ³ w/QC		1.7 m³ w/QC	
			edge	teeth + segments	edge	teeth + segments	edge	teeth + segments	edge	teeth + segments	edge	teeth + segments	
	Bucket volume (heaped)	m ³	2.1	2.1	1.8	1.7	1.9	1.8	1.8	1.7	1.8	1.7	
	Bucket volume at 110% filling rate	m³	2.3	2.3	1.9	1.9	2.1	2.0	1.9	1.9	1.9	1.9	
	Bucket Payload	kg	3895	3880	3735	3735	3350	3330	3170	3165	3175	3170	
	Maximum material density	ton/m ³	1.85	1.87	2.13	2.18	1.78	1.81	1.81	1.85	1.81	1.85	
	Bucket outside width	m	2.50	2.54	2.44	2.44	2.5	2.54	2.44	2.44	2.44	2.44	
	Bucket weight	kg	850	880	1055	1080	815	840	1050	1080	1050	1080	
	Tipping load - straight	kg	8870	8830	8530	8530	7650	7620	7280	7270	7260	7250	
	Tipping load - Articulated at 40°	kg	7790	7760	7470	7470	6700	6660	6340	6330	6350	6340	
	Breakout force	kg	7600	7880	7020	7210	8130	8390	7020	7210	8050	8250	
	Lift capacity from ground	kg	8870	8810	10620	10700	8930	8890	8690	8770	10500	10660	
A	Dump height at 45° at full height	m	2.61	2.55	2.48	2.41	3.04	2.98	2.92	2.86	2.43	2.36	
B	Hinge pin height	m	3.61	3.61	3.61	3.61	3.99	3.99	3.98	3.98	3.75	3.75	
C	Overall height	m	4.74	4.74	4.74	4.74	5.06	5.06	5.12	5.12	4.93	4.93	
D	Bucket reach at full height	m	1.11	1.19	1.07	1.13	1.04	1.12	1.13	1.2	1.11	1.18	
E	Dig depth	cm	8	9	10	10	11	11	14	14	19	20	
L	Overall length with bucket on the ground	m	6.84	6.94	6.93	7.03	7.11	7.21	7.27	7.37	7.12	7.22	
	Overall length without bucket	m	5.77	5.77	5.77	5.77	6.09	6.09	6.09	6.09	5.73	5.73	
R	Turning radius to front corner of the bucket	m	5.53	5.57	5.53	5.57	5.67	5.72	5.67	5.72	5.53	5.57	
	Bucket rollback in carry position	0	44°	44°	50°	50°	46°	46°	51°	51°	52°	52°	
	Dump angle at full height	0	55°	55°	45	45	51°	51°	40°	40°	57°	57°	
	Machine operating weight with XHA2 (L3) tyres	kg	11100	11130	11300	11330	11190	11220	11430	11460	11560	11590	
	Machine operating weight with VSDL (L5) tyres	kg	11740	11770	11940	11970	11830	11860	12070	12100	12200	12230	

621G GENERAL DIMENSIONS



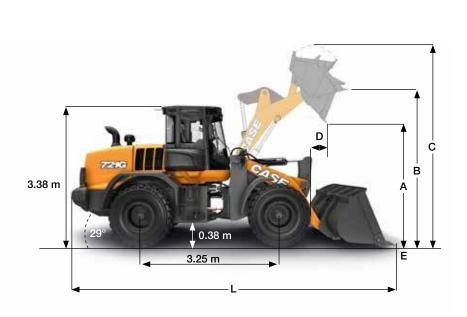


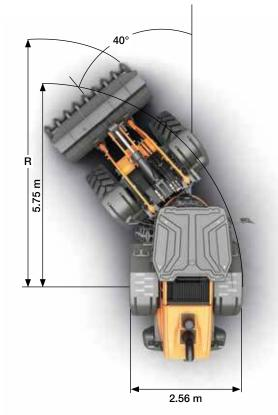
Raising time (loaded)	6.3 sec
Dump time (loaded)	1.2 sec
Lowering time (empty, power down)	4.4 sec
Lowering time (empty, float down)	4.8 sec

				Z-bar l		XR bucket				XT bucket			
	621G		2.4 m ³ pin-on			2.0 m ³ w/QC		2.1 m ³ pin-on		2.0 m ³ w/QC		2.0 m³ w/QC	
			edge	teeth + segments	edge	teeth + segments	edge	teeth + segments	edge	teeth + segments	edge	teeth + segments	
	Bucket volume (heaped)	m³	2.4	2.4	2.0	2.0	2.2	2.1	2.0	2.0	2.0	2.0	
	Bucket volume at 110% filling rate	m³	2.6	2.6	2.2	2.2	2.4	2.4	2.2	2.2	2.2	2.2	
	Bucket Payload	kg	4700	4675	4440	4435	3980	3960	3685	3675	3865	3860	
	Maximum material density	ton/m ³	1.97	1.99	2.19	2.22	1.83	1.85	1.82	1.84	1.90	1.93	
	Bucket outside width	m	2.49	2.54	2.49	2.49	2.49	2.54	2.49	2.54	2.49	2.54	
	Bucket weight	kg	925	955	1375	1405	880	910	1375	1405	1255	1285	
	Tipping load - straight	kg	10800	10760	10270	10260	9190	9150	8580	8560	8940	8930	
	Tipping load - Articulated at 40°	kg	9400	9350	8880	8870	7960	7920	7370	7350	7730	7720	
	Breakout force	kg	10100	10380	9450	9640	11550	11910	9480	9670	10440	10640	
	Lift capacity from ground	kg	9860	9790	8710	8780	11520	11480	10820	10810	13450	13670	
A	Dump height at 45° at full height	m	2.75	2.68	2.7	2.63	3.26	3.19	3.21	3.15	2.57	2.49	
B	Hinge pin height	m	3.83	3.83	3.83	3.83	4.26	4.26	4.24	4.24	3.96	3.96	
C	Overall height	m	5.04	5.04	5.05	5.05	5.46	5.46	5.46	5.46	5.23	5.23	
D	Bucket reach at full height	m	1.08	1.15	1.1	1.18	1	1.07	1.21	1.29	1.1	1.17	
E	Dig depth	cm	9	9	9	8	9	9	9	9	18	18	
L	Overall length with bucket on the ground	m	7.47	7.57	7.63	7.56	7.87	7.97	8.03	7.96	7.78	7.88	
	Overall length without bucket	m	6.28	6.28	6.28	6.28	6.69	6.69	6.69	6.69	6.2	6.2	
R	Turning radius to front corner of the bucket	m	5.76	5.81	5.75	5.79	5.92	5.97	5.94	5.99	5.72	5.77	
	Bucket rollback in carry position	0	45°	45°	50°	50°	46°	46°	51°	51°	59°	59°	
	Dump angle at full height	0	51°	51°	41°	41°	46°	46°	35°	35°	50°	50°	
	Machine operating weight with XHA2 (L3) tyres	kg	12850	12880	13300	13330	12980	13010	13480	13510	13380	13410	
	Machine operating weight with VSDL (L5) tyres	kg	13549	13579	13999	14029	13679	13709	14179	14209	14079	14109	

SPECIFICATIONS

721G GENERAL DIMENSIONS

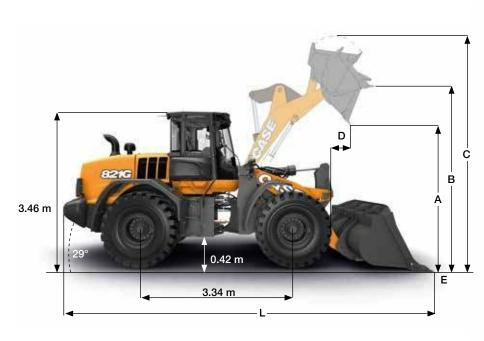


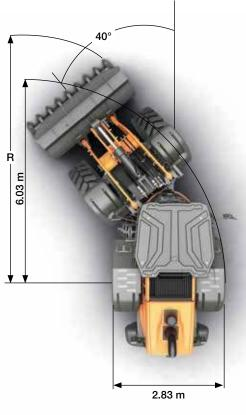


Raising time (loaded)	5.2 sec
Dump time (loaded)	1.2 sec
Lowering time (empty, power down)	2.5 sec
Lowering time (empty, float down)	2.4 sec

			Z-bar t	oucket		XR bucket				XT bucket	
721G		2.8 m³ pin-on		2.7 m ³ w/QC		2.8 m³ pin-on		2.7m³ w/QC		2.7 m³ w/QC	
		edge	teeth + segments	edge	teeth + segments	edge	teeth + segments	edge	teeth + segments	edge	teeth + segments
Bucket volume (heaped)	m ³	2.8	2.8	2.7	2.7	2.8	2.8	2.7	2.7	2.7	2.7
Bucket volume at 110% filling rate	m³	3.1	3.1	3.0	2.9	3.1	3.1	3.0	2.9	3.0	2.9
Bucket Payload	kg	5495	5440	4765	4730	4580	4535	3985	4035	4270	4230
Maximum material density (100% filling rate)	ton/m ³	1.95	1.95	1.76	1.77	1.62	1.63	1.47	1.51	1.58	1.58
Bucket outside width	m	2.71	2.726	2.69	2.69	2.71	2.726	2.69	2.69	2.49	2.51
Bucket weight	kg	1220	1305	1705	1765	1220	1305	1705	1765	1634	1693
Tipping load - straight	kg	12640	12530	11040	10980	10610	10520	9300	9410	9890	9820
Tipping load - Articulated at 40°	kg	10990	10880	9530	9460	9160	9070	7970	8070	8540	8460
Breakout force	kg	14600	15000	12130	12430	14540	14940	11990	12290	11940	12240
Lift capacity from ground	kg	13710	13620	12440	12400	11370	11280	10345	10360	13920	13720
A Dump height at 45° at full height	m	2.92	2.82	2.73	2.63	3.33	3.26	3.13	3.02	2.8	2.69
B Hinge pin height	m	3.979	3.979	3.98	3.98	4.37	4.37	4.37	4.37	4.16	4.16
C Overall height	m	5.32	5.32	5.53	5.53	5.91	5.91	5.93	5.93	5.58	5.58
D Bucket reach at full height	m	1.12	1.22	1.17	1.25	1.13	1.21	1.17	1.26	1.16	1.25
E Dig depth	cm	8	9	7	8	8	8	7	8	12	14
L Overall length with bucket on the ground	m	7.65	7.80	7.84	7.98	8.00	8.15	8.20	8.34	8.00	8.14
Overall length without bucket	m	6.53	6.53	6.53	6.53	6.85	6.85	6.85	6.85	6.52	6.52
R Turning radius to front corner of the bucket	m	6.32	6.38	6.41	6.46	6.52	6.58	6.59	6.65	6.41	6.46
Bucket rollback in carry position	0	44°	44°	38°	38°	43	43	37°	37°	61°	61°
Dump angle at full height	0	50°	50°	51°	51°	50	50	51°	51°	47°	47°
Machine operating weight with XHA2 (L3) tyres	kg	14770	14850	15290	15370	14970	14990	15490	15570	15390	15470
Machine operating weight with VSDL (L5) tyres	kg	15469	15549	15989	16069	15669	15689	16189	16269	16089	16169

821G GENERAL DIMENSIONS



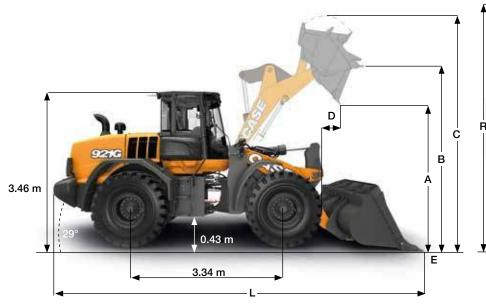


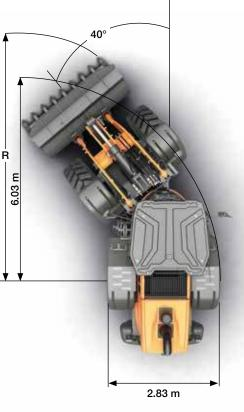
6.2 sec
1.2 sec
2.9 sec
2.5 sec

				Z-bar l	oucket					
	821G		3.4 m	³ pin-on	3.2 m	³ pin-on	3.2 m³ pin-on		2.8 m³ pin-on	
			edge	teeth + segments	edge	teeth + segments	edge	teeth + segments	edge	teeth + segments
	Volume, heaped (heaped)	m ³	3.4	3.4	3.2	3.2	3.2	3.2	2.8	2.8
	Bucket volume at 110% filling rate	m ³	3.8	3.8	3.5	3.5	3.5	3.5	3.1	3.1
	Bucket Payload	kg	6390	6335	6405	6350	5080	5030	5185	5135
	Maximum material density	ton/m ³	1.87	1.85	2.00	1.98	1.59	1.57	1.85	1.83
	Bucket outside width	m	2.95	2.98	2.95	2.98	2.95	2.98	2.95	2.98
	Bucket weight	kg	1570	1650	1540	1620	1540	1620	1390	1470
	Tipping load - straight	kg	14670	14570	14700	14600	11750	11650	11970	11870
	Tipping load - Articulated at 40°	kg	12780	12670	12810	12700	10160	10060	10370	10270
	Breakout force	kg	15040	15400	15440	15800	15700	16060	18020	18530
	Lift capacity from ground	kg	17720	17630	18050	17960	13900	13810	14140	14050
Α	Dump height at 45° at full height	m	2.94	2.86	2.96	2.87	3.39	3.31	3.51	3.43
В	Hinge pin height	m	4.12	4.11	4.12	4.12	4.56	4.56	4.56	4.56
С	Overall height	m	5.49	5.49	5.45	5.45	5.89	5.89	5.74	5.74
D	Bucket reach at full height	m	1.16	1.24	1.14	1.22	1.25	1.33	1.14	1.22
Е	Dig depth	cm	7	8	7	8	14	15	13	14
L	Overall length with bucket on the ground	m	8.08	8.2	8.05	8.17	8.53	8.66	8.36	8.48
	Overall length without bucket	m	6.78	6.78	6.78	6.78	7.24	7.24	7.24	7.24
R	Turning radius to front corner of the bucket	m	6.63	6.68	6.62	6.67	6.87	6.93	6.81	6.87
	Bucket rollback in carry position	0	45°	45°	45°	45°	43°	43°	43°	43°
	Dump angle at full height	0	55°	55°	55°	55°	49°	49°	49°	49°
	Machine operating weight with XHA2 (L3) tyres	kg	18200	18280	18170	18250	18440	18520	18280	18360
	Machine operating weight with VSDL (L5) tyres	kg	19098	19178	19068	19148	19338	19418	19178	19258

SPECIFICATIONS

921G GENERAL DIMENSIONS





Raising time (loaded)	6.3 sec
Dump time (loaded)	1.5 sec
Lowering time (empty, power down)	3.6 sec
Lowering time (empty, float down)	3.1 sec

				Z-bar l	oucket		XR bucket				
	921G		4.0 m	³ pin-on	3.6 m ²	³ pin-on	3.6 m³ pin-on		3,2 m³ pin-on		
			edge	teeth + segments	edge	teeth + segments	edge	teeth + segments	edge	teeth + segments	
	Volume, heaped (heaped)	m ³	4.0	4.0	3.6	3.6	3.6	3.6	3.1	3.1	
	Bucket volume at 110% filling rate	m ³	4.4	4.4	4.0	4.0	4.0	4.0	3.4	3.4	
	Bucket Payload	kg	7510	7475	7540	7450	5950	6035	6075	6025	
	Maximum material density	ton/m ³	1.89	1.88	2.08	2.05	1.64	1.66	1.99	1.97	
	Bucket outside width	m	2.95	2.98	2.95	2.98	2.95	2.98	2.95	2.98	
	Bucket weight	kg	1770	1850	1650	1730	1650	1730	1525	1605	
	Tipping load - straight	kg	17440	17360	17490	17300	13910	14100	14180	14080	
	Tipping load - Articulated at 40°	kg	15020	14950	15080	14900	11900	12070	12150	12050	
	Breakout force	kg	17720	18170	16960	17330	16960	17330	19300	19810	
	Lift capacity from ground	kg	21810	21890	21110	20590	16370	16170	17030	16950	
Α	Dump height at 45° at full height	m	2.87	2.78	2.91	2.83	3.33	3.27	3.42	3.36	
В	Hinge pin height	m	4.12	4.12	4.12	4.12	4.56	4.56	4.56	4.56	
C	Overall height	m	5.73	5.73	5.61	5.61	6.05	6.05	5.91	5.91	
D	Bucket reach at full height	m	1.05	1.12	1.2	1.28	1.31	1.39	1.21	1.29	
E	Dig depth	cm	7	8	7	8	13	14	13	14	
L	Overall length with bucket on the ground	m	8.14	8.26	8.21	8.33	8.7	8.82	8.55	8.67	
	Overall length without bucket	m	6.78	6.78	6.78	6.78	7.24	7.24	7.24	7.24	
R	Turning radius to front corner of the bucket	m	6.62	6.68	6.64	6.69	6.89	6.95	6.85	6.91	
	Bucket rollback in carry position	0	45°	45°	45°	45°	43°	43°	43°	43°	
	Dump angle at full height	0	50°	50°	55°	55°	49	49	49	49	
	Machine operating weight with XHA2 (L3) tyres	kg	20550	20630	20430	20510	20770	20820	20560	20640	
	Machine operating weight with VSDL (L5) tyres	kg	21448	21528	21328	21408	21668	21718	21458	21538	

www.casece.com **EXPERTS FOR THE REAL WORLD SINCE 1842**





CNH INDUSTRIAL DEUTSCHLAND GMBH Case Baumaschinen Benzstr. 1-3 - D-74076 Heilbronn DEUTSCHLAND

CNH INDUSTRIAL MAQUINARIA SPAIN, S.A. Avenida Aragón 402 28022 Madrid ESPAÑA CNH INDUSTRIAL FRANCE, S.A. 16-18 Rue des Rochettes 91150 Morigny-Champigny FRANCE

CNH INDUSTRIAL ITALIA SPA Strada di Settimo, 323 10099 San Mauro Torinese (TO) ITALIA CASE CONSTRUCTION EQUIPMENT Cranes Farm Rd Basildon - SS14 3AD UNITED KINGDOM

CASE CUSTOMER CENTRE

RN 330 - Penchard 77122 - Monthyon FRANCE CNH INDUSTRIAL - MIDDLE EAST DAFZA - Dubai Airport Free Zone West Wing 4 B, Office 642 P.O. Box 54588, Dubai, UNITED ARAB EMIRATES

NOTE: Standard and optional fittings can vary according to the demands and specific regulations of each country. The illustrations may include optional rather than standard fittings - consult your Case dealer. Furthermore, CNH Industrial reserves the right to modify machine specifications without incurring any obligation relating to such changes.

Conforms to directive 2006/42/EC



The call is free from a land line. Check in advance with your Mobile Operator if you will be charged. Toll free number not available from all calling areas.
